Regional Manufacturing Conditions

Manufacturing Industry Research Exchange

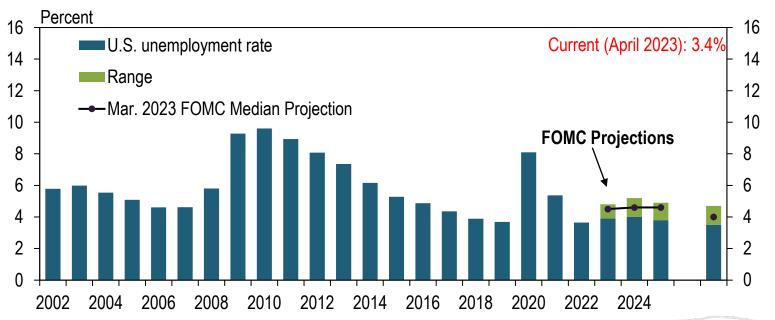
May 10, 2023

Megan Williams Associate Economist & Manager

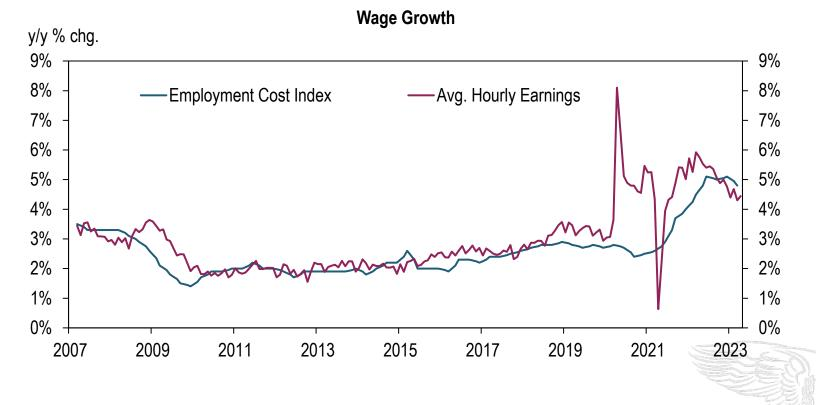
*The views expressed herein are those of the presenter only and do not necessarily reflect the views of the Federal Reserve Bank of Kansas City or the Federal Reserve System.

U.S. unemployment remains historically low and is projected to rise only slightly in coming years

U.S. Unemployment Rate



Wage growth is a key factor keeping services inflation high, but has come down from highs in recent months

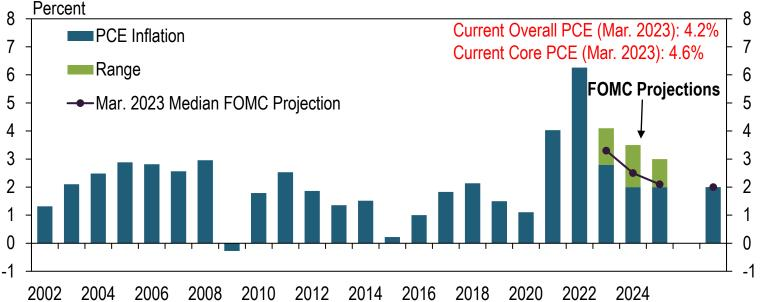


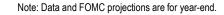
Note: Employment Cost Index data are interpolated between quarters

Sources: BLS/Haver Analytics

Meanwhile, although inflation has come down from its 2022 peaks, it remains elevated on year-over-year basis

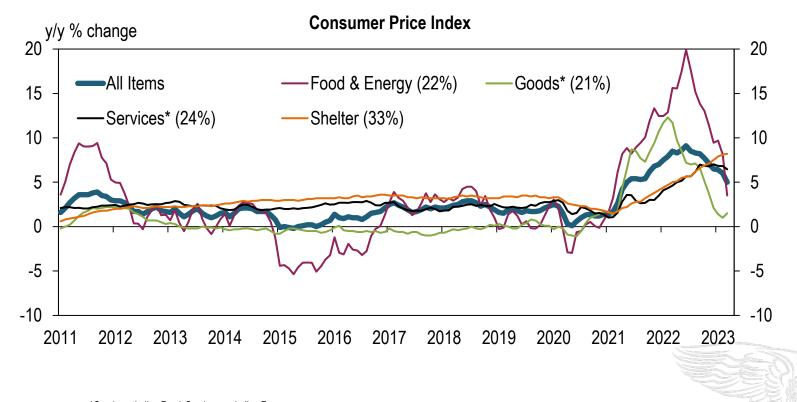
PCE Inflation Index





Sources: Bureau of Economic Analysis, FOMC

CPI inflation eased again in March to 5.0% as food & energy prices fell further, but services and shelter inflation remain high

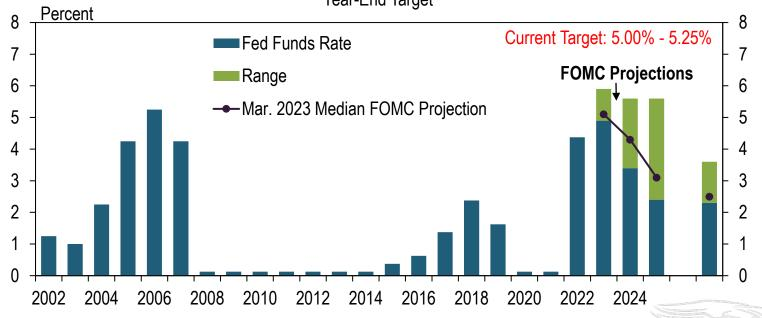


*Goods excluding Food; Services excluding Energy. Note: Relative Importance as Share of CPI shown in parenthesis.

Sources: BLS/Haver Analytics

The Fed raised the federal funds rate by 25 basis points again this month, and the latest FOMC projections are shown

Federal Funds Rate Year-End Target



Note: Data and FOMC projections are for year-end.

6

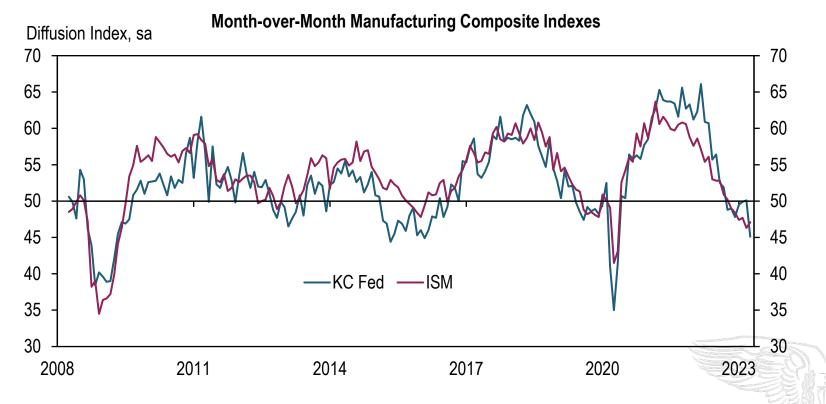
Sources: Bureau of Economic Analysis, FOMC

KC Fed Monthly Manufacturing Survey

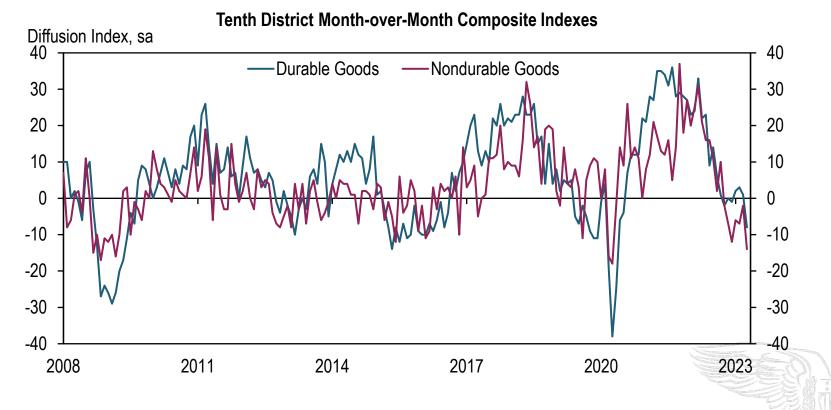
- KC Fed conducts business surveys of Tenth District firms
 - Manufacturing and Services monthly
 - Energy and Ag Finance quarterly
 - Tenth District States: Colorado, Kansas, Missouri, Nebraska, New Mexico, Oklahoma, and Wyoming
- Manufacturing survey averages 100 respondents each month
- Uses a diffusion index to track overall business activity and key indicators
- Informs KC Fed's monetary policy



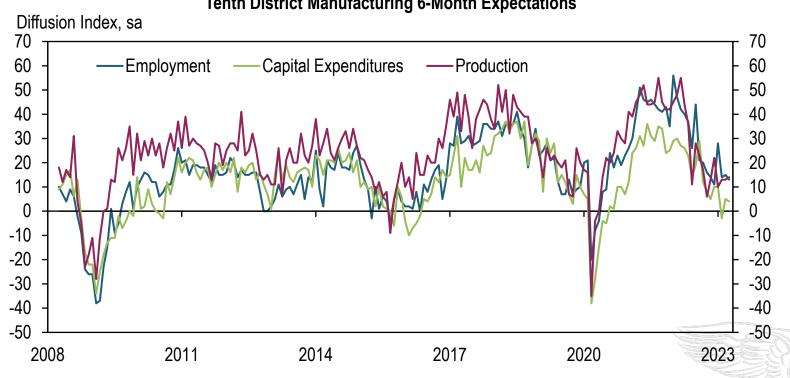
U.S. and Tenth District manufacturing activity has continued declining since Q4 2022



The recent decline in the Tenth District is driven more by nondurable goods production, particularly plastics and printing

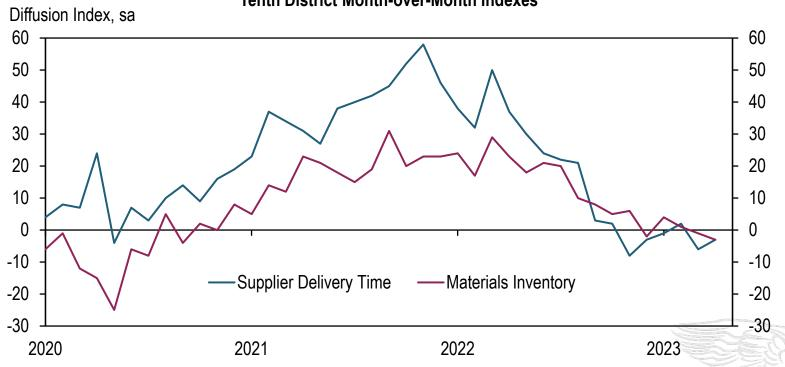


Despite the recent downturn, Tenth District firms' expectations remained expansionary in April



Tenth District Manufacturing 6-Month Expectations

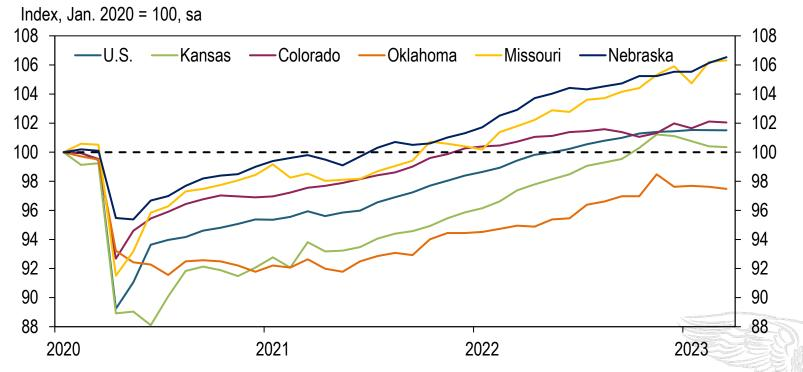
Materials inventory and supplier delivery times have decreased for the first time since the start of the pandemic



Tenth District Month-over-Month Indexes

U.S. and Midwestern states have recovered pandemic losses in manufacturing employment, while Oklahoma still lags

Manufacturing Employment

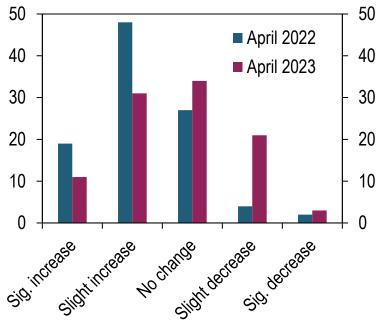


Many firms face a shortage of workers with a H.S. degree, and their number of job openings remains mostly unchanged from the year's start

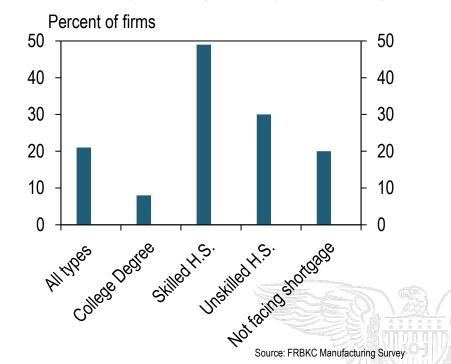
How have the number of job openings changed for your firm since the beginning of the year?

Percent of firms

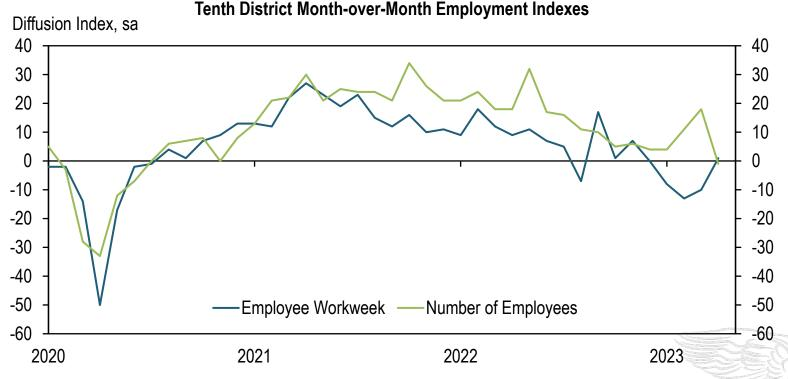
13



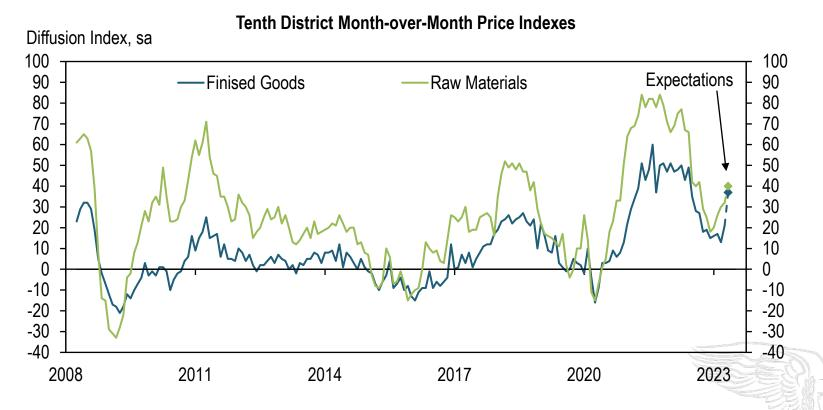
April 2023: If you are facing worker shortages, in which categories are you facing those shortages?



As the growth in number of employees slows, firms are increasing current employees' hours



Input and output price growth has ticked back up recently after easing in 2022

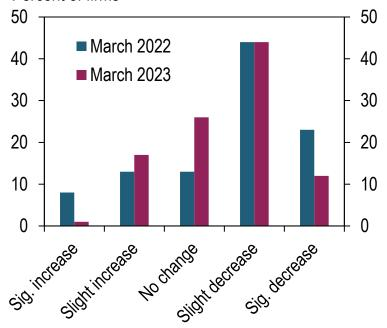


Profit margins and output prices have stabilized more in 2023 relative to 2022

How have profit margins changed for your firm since the beginning of the year?

Percent of firms

16

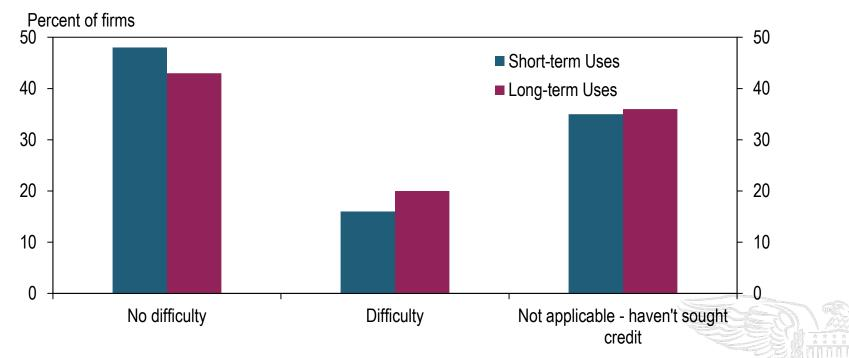


How much more or less frequently is your firm changing prices compared to last year?



A majority of firms that have sought financing report no difficulty obtaining credit

April 2023: To what extent is your business having difficulty obtaining financing for desired short-term or long-term uses?



Questions?

receive regular updates about Oklahoma's economy

For more analysis of the Oklahoma economy, regional manufacturing conditions and regional energy conditions, subscribe to receive e-mail alerts from the KANSAS CITY FED.

Visit kansascityfed.org/ealert to subscribe!



