2024 Manufacturing Update

Labette County

Agenda



Beech Aircraft Corporation (1940-1945) Source: Kansas Historical Society

- What is the landscape of the Kansas manufacturing economy?
- How important is manufacturing to the Kansas economy?
- How does the Labette County manufacturing landscape compare to the rest of Kansas?












Top Ten-Defining Manufacturing Segments





Selected companies by the top 10





Top sectors by region



NOTE – Detailed industry employment does not add to the total due to CEDBR nondisclosure issues, which can underrepresent an industry cluster.



Selected companies by region







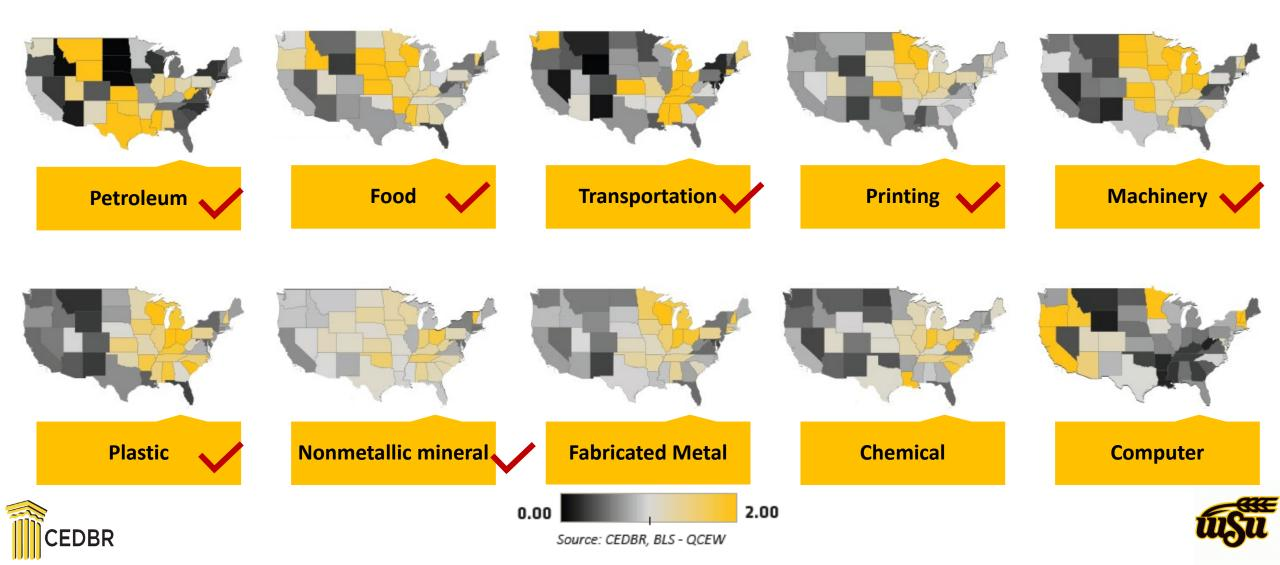


Big Hill Lake Source: Google Maps

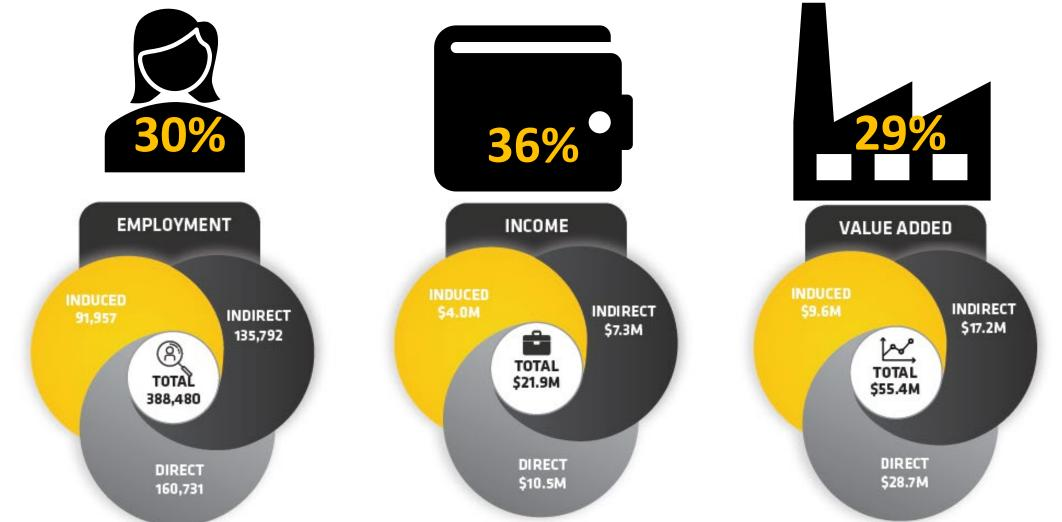




Kansas Tops the Nation in 7 of our Top 10 Segments



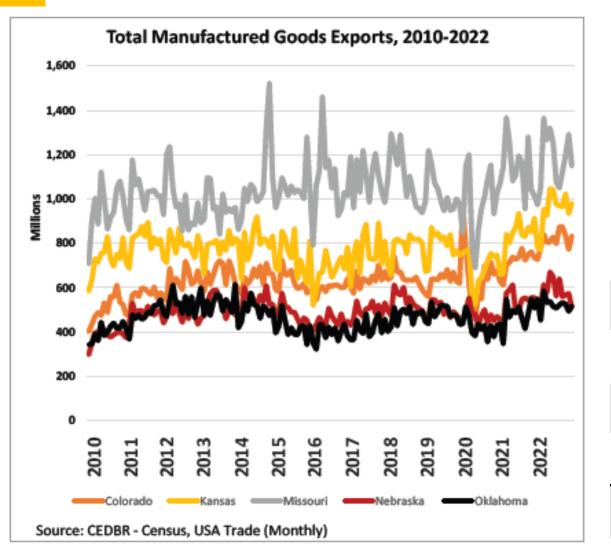
Manufacturing Supports Over 1/3 of the Kansas Economy.



Manufacturing directly supports 160,000 jobs with \$10.5B in annual wages. Those CEDBR jobs support over 388,000 workers, representing 30% of the Kansas Economy.



KS had 1.7 X more manufacturing exports per capita than MO



Manufacturing Exports						
per Capita						
State	2021	2022				
Colorado	\$1,490	\$1,693				
Kansas	\$3,381	\$3,869				
Missouri	\$2,223	\$2,294				
Nebraska	\$3,266	\$3,552				
Oklahoma	\$1,442	\$1,584				
Source: CEDBR, USA Trade						

EDBR The top trading partners are Mexico, Canada, and Japan.



Labor Demand – Kansas Manufacturing



1,447 Employers Competing

All employers in the region who posted for this job over the last 12 months.



47,126 Unique Job Postings

The number of unique postings for this job over the last 12 months.



30 Day Median Duration 📀

Posting duration is the same as what's typical in the region.

...

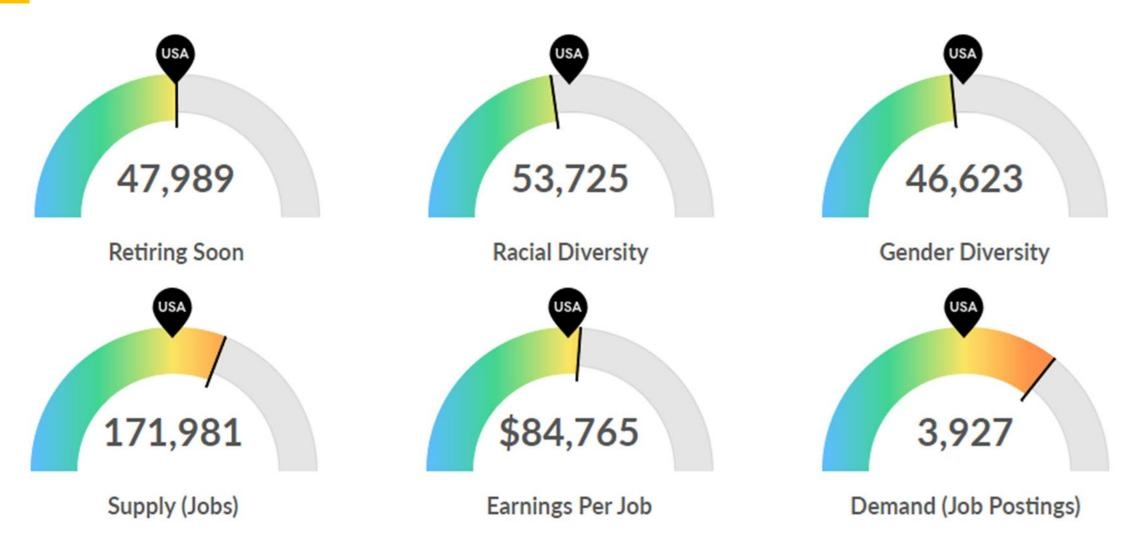
Unique Postings		
1,324		
1,288		
1,219		
1,214		
1,197		

Top Job Titles	Unique Postings			
Maintenance Technicians	447			
Machine Operators	316			
Material Handlers	311			
General Laborers	280			
Forklift Operators	254			





KS Manufacturing is getting more competitive











Plastic





Nonmetallic mineral





Fabricated Metal

25,150



Chemical





16.

Kansas will likely have an increased labor gap of 21,500 by 2030

Labor Gap - Manufacturing

Occupation	2023	2025	2030	
Management	817	1,167	1,656	
Business and Financial Operations	598	844	1,165	
Computer and Mathematical	363	545	851	
Architecture and Engineering	864	1,254	1,842	
Life, Physical, and Social Science	147	202	261	
Legal	12	17	22	
Arts, Design, Entertainment, Sports, and Media	86	118	152	
Healthcare Practitioners and Technical	12	17	22	
Protective Service	12	17	22	
Food Preparation and Serving Related	133	205	338	
Building and Grounds Cleaning and Maintenance	74	101	131	
Sales and Related	417	571	740	
Office and Administrative Support	751	863	613	
Farming, Fishing, and Forestry	37	50	65	
Construction and Extraction	231	340	512	
Installation, Maintenance, and Repair	764	1,141	1,767	
Production	5,736	7,600	9,054	
Transportation and Material Moving	1,172	1,654	2,287	
Total	12,225	16,705	21,502	
Source: CEDBR, BLS - QCEW, BLS - National Employment Matrix, KLIC				

Solutions to the KS labor gap

- Internal training
- Labor attraction
- Increased wages



Food and Transportation have the largest expected gap in 2030

Labor Cap in 2020 By Manufacturing Subcostor

Labor Gap in 2030, By Manufacturing Subsector										
Occupation	Food	Printing	Petrol.	Chemical	Plastic	Nonmetal	Fab. Metal	Machinery	Comp. & Elect.	Transp. Eq.
Management	176	15	18	262	64	3	89	157	347	325
Business and Financial Operations	122	8	17	183	39	2	47	111	294	380
Computer and Mathematical	44	6	2	57	8	0	6	74	505	256
Architecture and Engineering	25	0	16	180	48	1	50	<mark>32</mark> 9	612	752
Life, Physical, and Social Science	53	0	9	282	4	0	3	5	22	25
Legal	0	_	0	3	0	_	0	2	15	0
Arts, Design, Entertainment, Sports, and Media	4	14	1	11	2	0	1	7	22	18
Healthcare Practitioners and Technical	4		0	8	0		0	0	3	0
Healthcare Support	0			3						
Protective Service	4	0	0	3	0	0	1	0	3	12
Food Preparation and Serving Related	107							0	0	0
Building and Grounds Cleaning and Maintenance	110	0	0	25	4	0	4	22	9	12
Sales and Related	116	20	5	86	28	2	36	81	135	91
Office and Administrative Support	89	-56	2	165	28	<mark>-</mark> 31	4	32	178	219
Farming, Fishing, and Forestry	41			5				0		
Construction and Extraction	8	0	17	13	4	13	65	15	6	154
Installation, Maintenance, and Repair	407	1	<mark>4</mark> 1	224	124	16	70	162	90	518
Production	2,050	29	74	962	485	36	399	588	827	3,065
Transportation and Material Moving	<mark>8</mark> 31	15	22	195	139	17	76	86	69	349
Total	4,192	52	224	2,665	976	60	851	1,672	3,137	6,177

Source: CEDBR, BLS - QCEW, BLS - National Employment Matrix, KLIC


Project Management is the top needed skill in Kansas





EDBR

Machinery



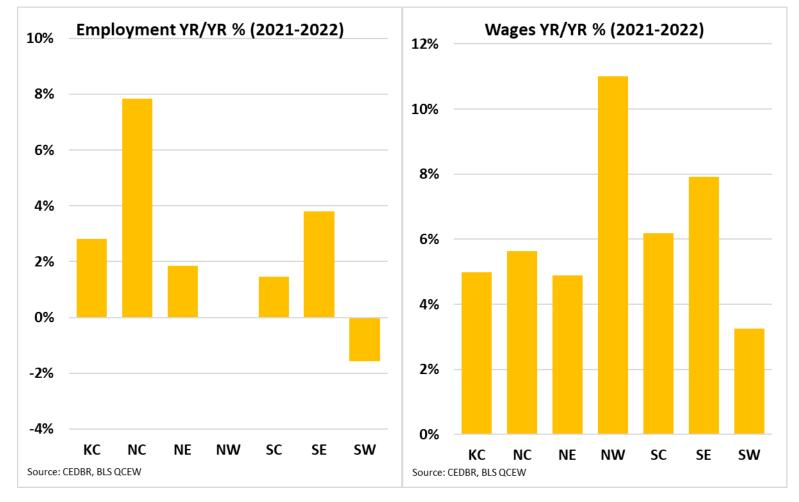
St. Patrick's Catholic Church Source: Google Maps

Labette County Comparison





Manufacturing Emp & Wages by Region



Employment

 SE saw second highest growth

• Wage

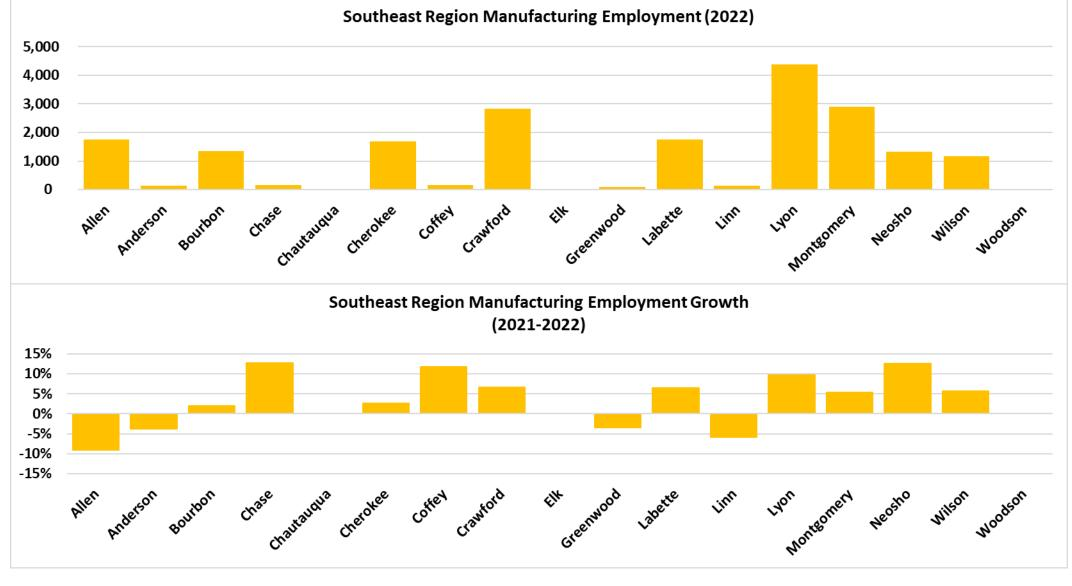
 SE saw second highest growth as well





SE Region Manufacturing Employment

DBR



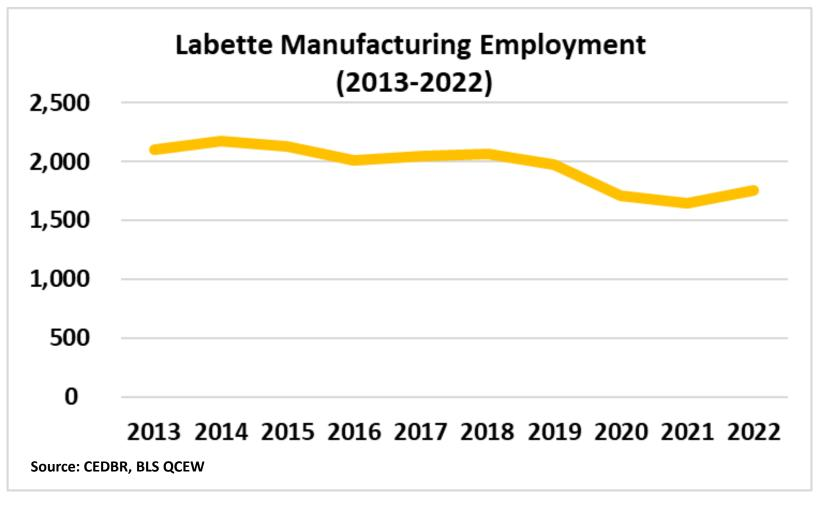


SE Manufacturing Wages





Labette County Manufacturing Employment



- Employment has rebounded 2.5% from COVID-19 recession
- Difference between current employment and 10-year high is 352 jobs.





A Broad Manufacturing Mix


Labette County Manufacturing Key Employers	Labette Count	y Manufacturing	Key Employers
--	---------------	-----------------	----------------------

Company	NAICS Code	NAICS Classification
CST Storage	33242006	Metal Tank (Heavy Gauge) Manufacturing
Day & Zimmermann Inc	33299301	Ammunition (Except Small Arms) Manufacturing
Dayton Superior Corp	32739002	Other Concrete Product Manufacturing
Diamond Coach Corp	33621103	Motor Vehicle Body Manufacturing
Ducommun Aero Structures	33641301	Other Aircraft Parts And Auxiliary Equipment Manuf
Flesh Co	72251117	Full-Service Restaurants
Grandview Products Co Inc	33711003	Wood Kitchen Cabinet And Countertop Manufacturing
Parsons Sun	51311001	Newspaper Publishers
Power Flame	33451303	Instruments And Related Products Manufacturing For
Ruskin Co	33451203	Automatic Environmental Control Manufacturing For
Sun Graphics LLC	32311109	Commercial Printing (Except Screen And Books)





Summary



Furniture Factory, Arkansas City (1880-1890)

Source: Kansas Historical Society

• South Central Kansas is the dominant manufacturing provider in the state.





